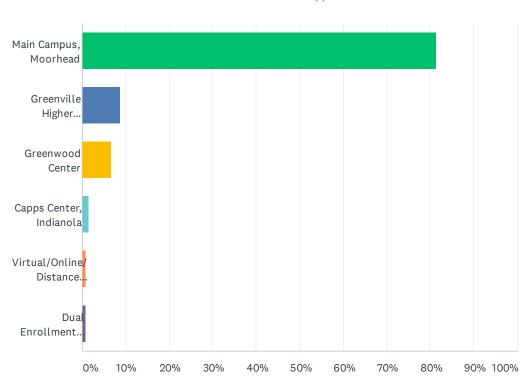
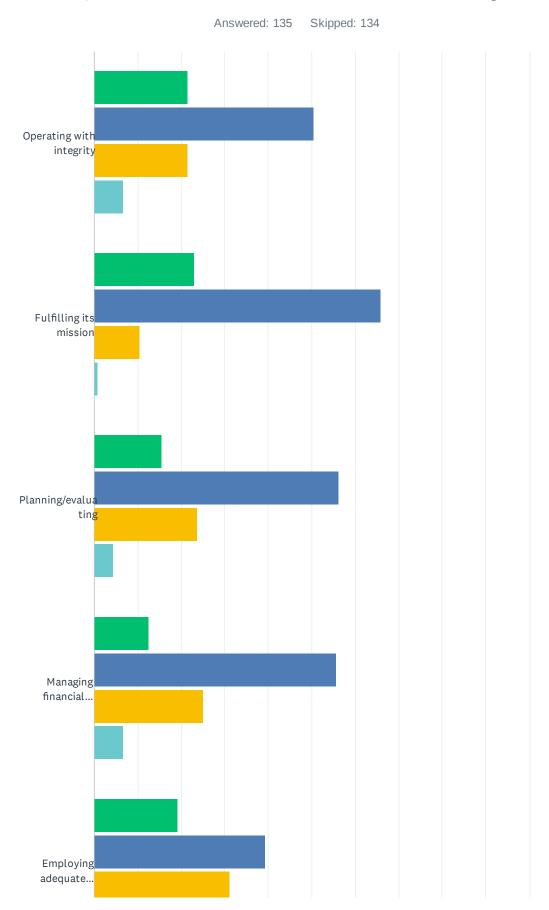
Q4 Which is your primary campus location?

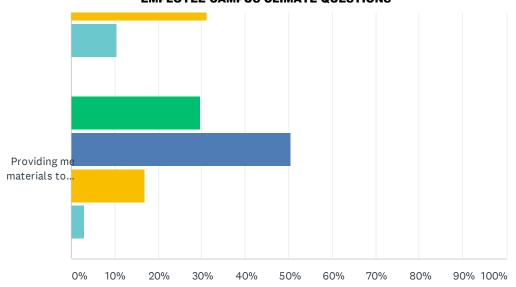




ANSWER CHOICES	RESPONSES	
Main Campus, Moorhead	81.48%	110
Greenville Higher Education Center	8.89%	12
Greenwood Center	6.67%	9
Capps Center, Indianola	1.48%	2
Virtual/Online/Distance Education	0.74%	1
Dual Enrollment Partner School	0.74%	1
TOTAL		135

Q5 MDCC succeeds at each of the following:

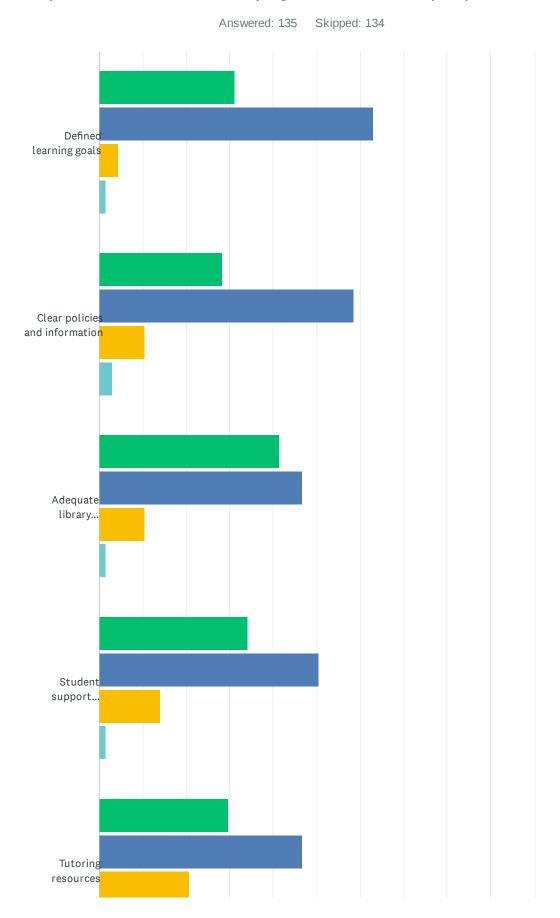


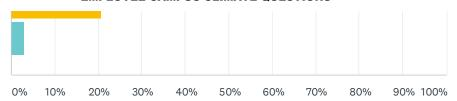


Strongly Agree	Agree	Disagree	Strongly Disagree
otiongty / gree	7.8100	Disagree	otrongty bloagree

	STRONGLY AGREE	AGREE	DISAGREE	STRONGLY DISAGREE	TOTAL	WEIGHTED AVERAGE
Operating with integrity	21.48% 29	50.37% 68	21.48% 29	6.67% 9	135	3.59
Fulfilling its mission	22.96% 31	65.93% 89	10.37% 14	0.74%	135	4.00
Planning/evaluating	15.56% 21	56.30% 76	23.70% 32	4.44% 6	135	3.55
Managing financial resources	12.59% 17	55.56% 75	25.19% 34	6.67%	135	3.42
Employing adequate faculty/staff	19.26% 26	39.26% 53	31.11% 42	10.37% 14	135	3.26
Providing me materials to do my job	29.63% 40	50.37% 68	17.04% 23	2.96% 4	135	3.87

Q6 MDCC provides all students (regardless of campus) with the following:

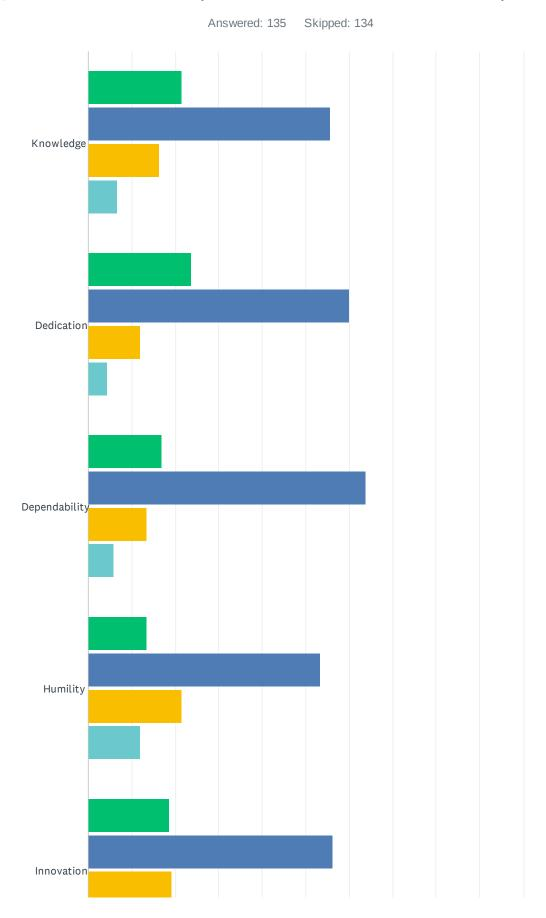


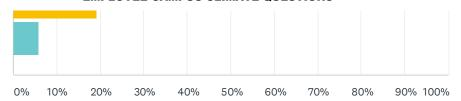


Strongly Agree Agree Disagree Strongly Disagree

	STRONGLY AGREE	AGREE	DISAGREE	STRONGLY DISAGREE	TOTAL	WEIGHTED AVERAGE	
Defined learning goals	31.11%	62.96%	4.44%	1.48%			
	42	85	6	2	135		4.18
Clear policies and	28.15%	58.52%	10.37%	2.96%			
information	38	79	14	4	135		3.99
Adequate library resources	41.48%	46.67%	10.37%	1.48%			
	56	63	14	2	135		4.16
Student support services	34.07%	50.37%	14.07%	1.48%			
	46	68	19	2	135		4.01
Tutoring resources	29.63%	46.67%	20.74%	2.96%			
	40	63	28	4	135		3.79

Q7 MDCC's leadership team members model these qualities:

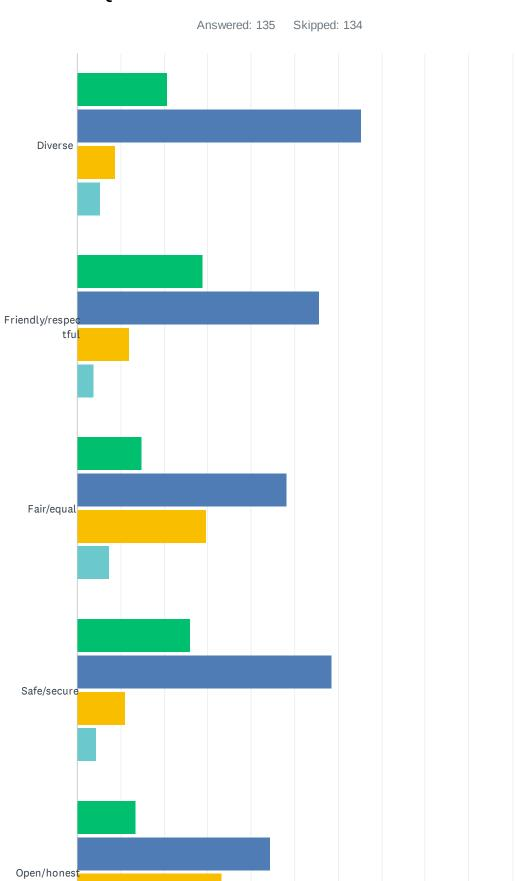


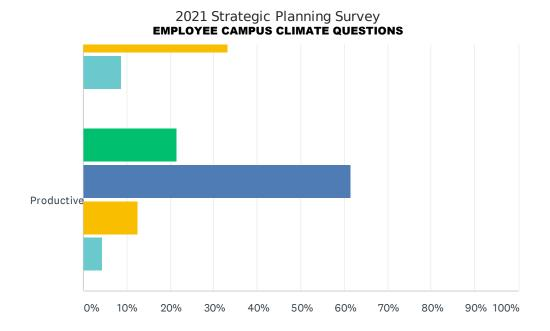


Strongly Agree Agree Disagree Strongly Disagree

	STRONGLY AGREE	AGREE	DISAGREE	STRONGLY DISAGREE	TOTAL	WEIGHTED AVERAGE
Knowledge	21.48%	55.56%	16.30%	6.67%		
	29	75	22	9	135	3.69
Dedication	23.70%	60.00%	11.85%	4.44%		
	32	81	16	6	135	3.87
Dependability	17.04%	63.70%	13.33%	5.93%		
	23	86	18	8	135	3.73
Humility	13.33%	53.33%	21.48%	11.85%		
	18	72	29	16	135	3.35
Innovation	18.52%	56.30%	19.26%	5.93%		
	25	76	26	8	135	3.62

Q8 MDCC's work environment is . . .





	Strongly Agre	e Agr	ee Disagr	ee Strongly Disagree
	STRONGLY AGREE	AGREE	DISAGREE	STRONGLY DISAGREE
Diverse	20.74%	65.19%	8.89%	5.19%

	STRONGLY AGREE	AGREE	DISAGREE	STRONGLY DISAGREE	TOTAL	WEIGHTED AVERAGE
Diverse	20.74%	65.19%	8.89%	5.19%		
	28	88	12	7	135	3.87
Friendly/respectful	28.89%	55.56%	11.85%	3.70%		
	39	75	16	5	135	3.94
Fair/equal	14.81%	48.15%	29.63%	7.41%		
	20	65	40	10	135	3.33
Safe/secure	25.93%	58.52%	11.11%	4.44%		
	35	79	15	6	135	3.90
Open/honest	13.33%	44.44%	33.33%	8.89%		
	18	60	45	12	135	3.20
Productive	21.48%	61.48%	12.59%	4.44%		
	29	83	17	6	135	3.83

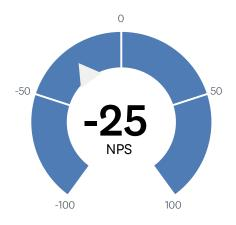
Q9 Is there anything else you would like us to know?

Answered: 30 Skipped: 239

These individual open-ended responses are on file in the Office of Institutional Effectiveness.

Q10 How likely is it that you would recommend MDCC as a workplace to a friend?

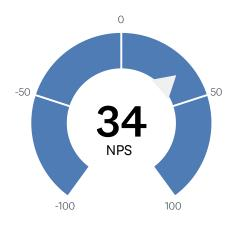
Answered: 135 Skipped: 134



DETRACTORS (0-6)	PASSIVES (7-8)	PROMOTERS (9-10)	NET PROMOTER® SCORE
50%	26%	24%	-25
67	35	33	

Q11 How likely is it that you would recommend MDCC for education to a prospective student?

Answered: 135 Skipped: 134



DETRACTORS (0-6)	PASSIVES (7-8)	PROMOTERS (9-10)	NET PROMOTER® SCORE
21%	23%	56%	34
29	31	75	