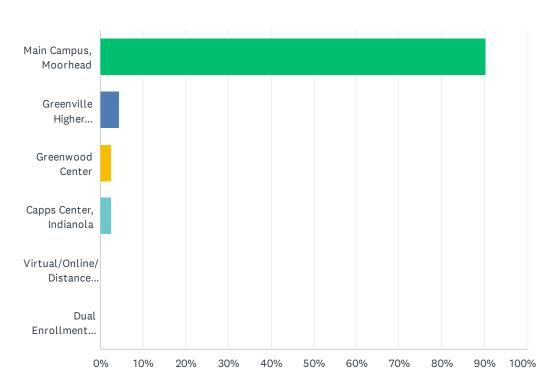
### Q1 Which is your primary campus location?

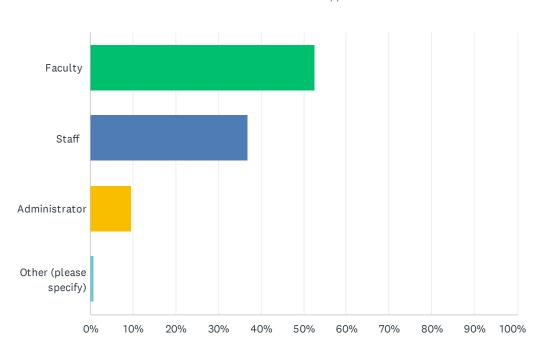
Answered: 114 Skipped: 0



ANSWER CHOICES	RESPONSES	
Main Campus, Moorhead	90.35%	103
Greenville Higher Education Center	4.39%	5
Greenwood Center	2.63%	3
Capps Center, Indianola	2.63%	3
Virtual/Online/Distance Education	0.00%	0
Dual Enrollment Partner School	0.00%	0
TOTAL		114

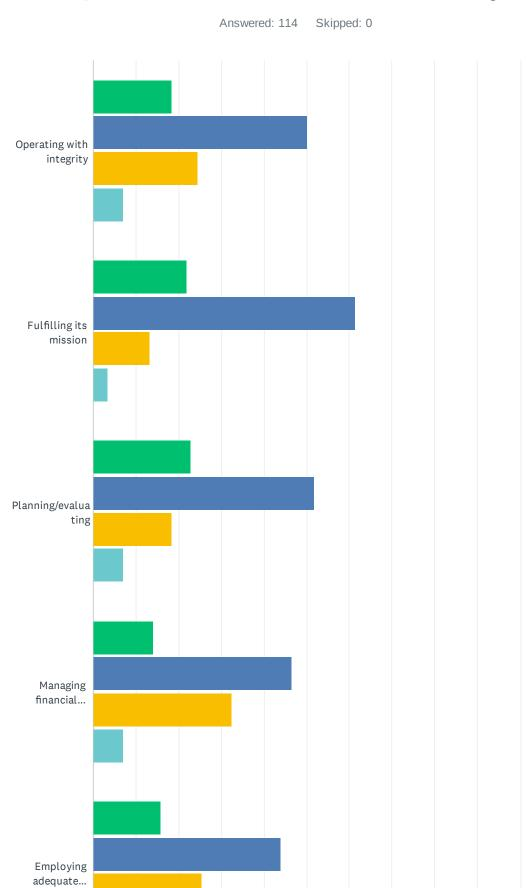
## Q2 What is your primary role in connection with MDCC?

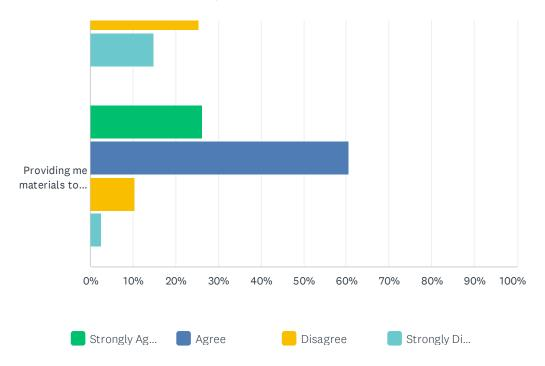




ANSWER CHOICES	RESPONSES	
Faculty	52.63%	60
Staff	36.84%	42
Administrator	9.65%	11
Other (please specify)	0.88%	1
TOTAL		114

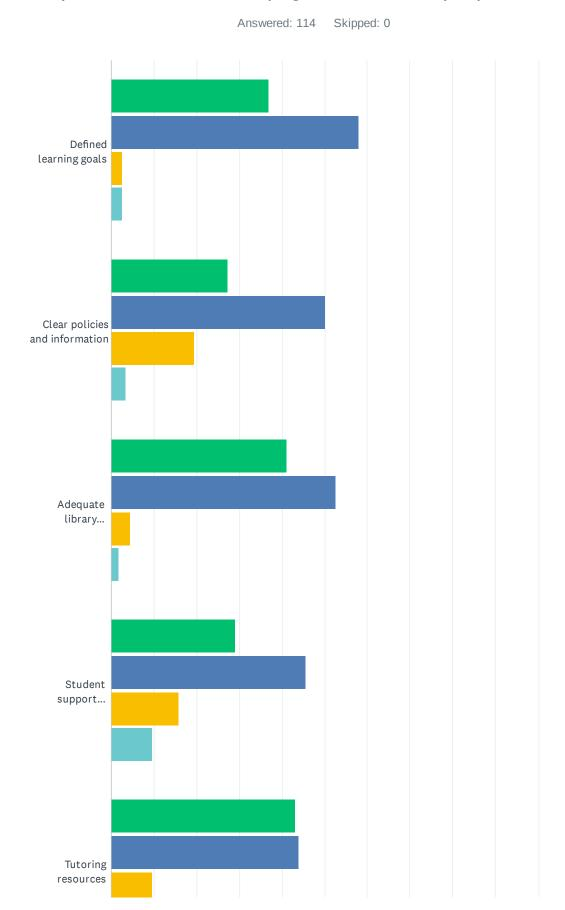
## Q3 MDCC succeeds at each of the following:

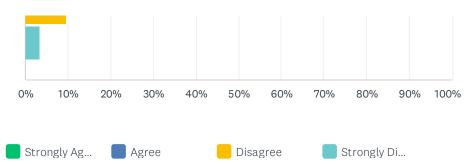




	STRONGLY AGREE	AGREE	DISAGREE	STRONGLY DISAGREE	TOTAL	WEIGHTED AVERAGE
Operating with integrity	18.42% 21	50.00% 57	24.56% 28	7.02% 8	114	3.48
Fulfilling its mission	21.93% 25	61.40% 70	13.16% 15	3.51% 4	114	3.85
Planning/evaluating	22.81% 26	51.75% 59	18.42% 21	7.02% 8	114	3.65
Managing financial resources	14.04% 16	46.49% 53	32.46% 37	7.02% 8	114	3.28
Employing adequate faculty/staff	15.79% 18	43.86% 50	25.44% 29	14.91% 17	114	3.20
Providing me materials to do my job	26.32% 30	60.53% 69	10.53% 12	2.63%	114	3.97

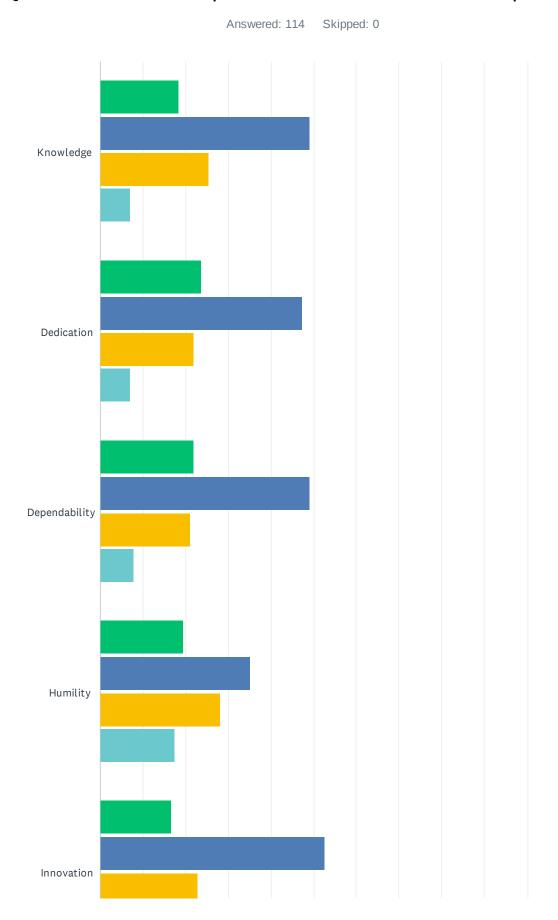
## Q4 MDCC provides all students (regardless of campus) with the following:

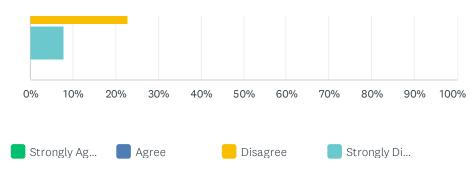




	STRONGLY AGREE	AGREE	DISAGREE	STRONGLY DISAGREE	TOTAL	WEIGHTED AVERAGE
Defined learning goals	36.84% 42	57.89% 66	2.63%	2.63% 3	114	4.24
Clear policies and information	27.19% 31	50.00% 57	19.30% 22	3.51% 4	114	3.78
Adequate library resources	41.23% 47	52.63% 60	4.39% 5	1.75% 2	114	4.27
Student support services	28.95% 33	45.61% 52	15.79% 18	9.65% 11	114	3.68
Tutoring resources	42.98% 49	43.86% 50	9.65% 11	3.51% 4	114	4.13

## Q5 MDCC's leadership team members model these qualities:

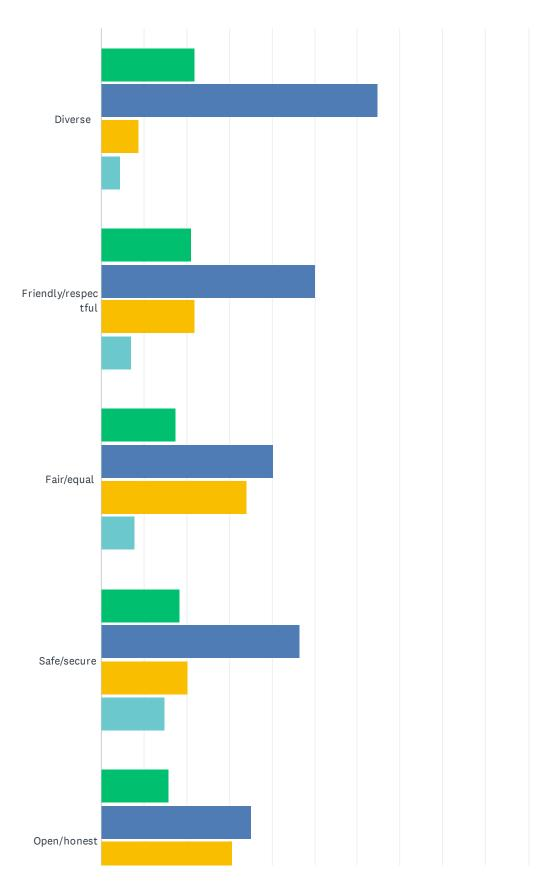


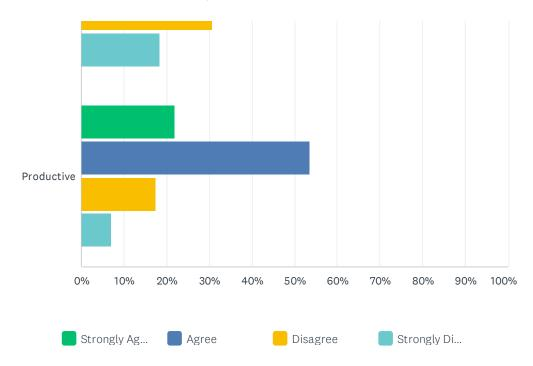


	STRONGLY AGREE	AGREE	DISAGREE	STRONGLY DISAGREE	TOTAL	WEIGHTED AVERAGE
Knowledge	18.42%	49.12%	25.44%	7.02%		
	21	56	29	8	114	3.46
Dedication	23.68%	47.37%	21.93%	7.02%		
	27	54	25	8	114	3.59
Dependability	21.93%	49.12%	21.05%	7.89%		
	25	56	24	9	114	3.56
Humility	19.30%	35.09%	28.07%	17.54%		
,	22	40	32	20	114	3.11
Innovation	16.67%	52.63%	22.81%	7.89%		
	19	60	26	9	114	3.47

## Q6 MDCC's work environment is . . .

Answered: 114 Skipped: 0





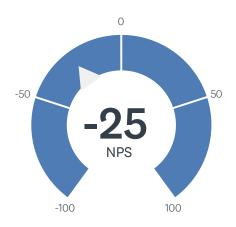
	STRONGLY AGREE	AGREE	DISAGREE	STRONGLY DISAGREE	TOTAL	WEIGHTED AVERAGE
Diverse	21.93%	64.91%	8.77%	4.39%		
	25	74	10	5	114	3.91
Friendly/respectful	21.05%	50.00%	21.93%	7.02%		
	24	57	25	8	114	3.56
Fair/equal	17.54%	40.35%	34.21%	7.89%		
	20	46	39	9	114	3.25
Safe/secure	18.42%	46.49%	20.18%	14.91%		
	21	53	23	17	114	3.33
Open/honest	15.79%	35.09%	30.70%	18.42%		
	18	40	35	21	114	2.99
Productive	21.93%	53.51%	17.54%	7.02%		
	25	61	20	8	114	3.66

## Q7 Is there anything else you would like us to know?

Answered: 52 Skipped: 62

## Q8 How likely is it that you would recommend MDCC as a workplace to a friend?

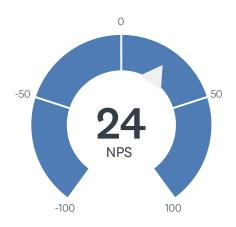
Answered: 114 Skipped: 0



DETRACTORS (0-6)	PASSIVES (7-8)	PROMOTERS (9-10)	NET PROMOTER® SCORE
54%	18%	28%	-25
61	21	32	

# Q9 How likely is it that you would recommend MDCC for education to a prospective student?





DETRACTORS (0-6)	PASSIVES (7-8)	PROMOTERS (9-10)	NET PROMOTER® SCORE
25%	27%	48%	24
28	31	55	